

Grouping of substances in screening Round 4

ECHA Webinar – How are substances screened and shortlisted

14 February 2017

Dr Panagiotis (Panos) Karamertzanis European Chemicals Agency



Content

- Substance grouping
 - why do we shift towards substance groups?
 - what do we mean with substance grouping?
 - methodology to construct substance groups
- How will groups be handled under common screening
- Conclusions



Common screening Shortlisting substances – the approach so far

- ECHA in collaboration with MSCAs has developed a significant volume of screening scenarios to identify substances likely to be of concern
- The screening algorithms have been successfully used under common screening
 - common screening is in its 4th year of operation
 - ~200 substances manually screened each year
 - common screening succeeded earlier screening approaches that identified several hundred additional substances
- The screening scenarios cover both hazard and non-hazard (i.e. exposure) aspects and have been applied on individual substances that are prioritised regardless of their relationship to other substances in the registration database
- > This approach has limitations



Common screening Shortlisting individual substances – challenges

- For most substances there is some on going or completed regulatory activity either for the substance itself or for a *related* substance
- The outcome of manual screening is increasingly dependent on these other regulatory actions (conditional outcomes)
- For many of the substances not already short listed there are data deficiencies that pose difficulties in concluding manual screening
 - compliance check is an option, but not always necessary or the best solution
- From this round, some of the shortlisted substances are associated with other registered substances
- The idea is that once a substance is selected, then we also look for potentially related substances that may pose similar risks to human health or the environment
- Finding related substances at the stage of manual screening is not necessarily the same as fulfilling the criteria of Annex XI, 1.5 of REACH (grouping and read-across)



Common screening Shortlisting related substances – benefits

- By pooling together all hazard information for related substances it may (to some extent) be possible to alleviate the difficulty to conclude manual screening due to missing information
- By looking at the whole group, including substances for which information generation is being considered or on going, it may be easier to fine tune our regulatory actions
- By considering related substances we can ensure consistency in our actions
 - act in a similar way when dealing with substance that pose similar risks
- There are efficiency gains if the learnings from assessing one substance can be applied to several others
 - capitalising the experience in assessing related substances has already been demonstrated in dossier evaluation



Substance grouping General methodological aspects

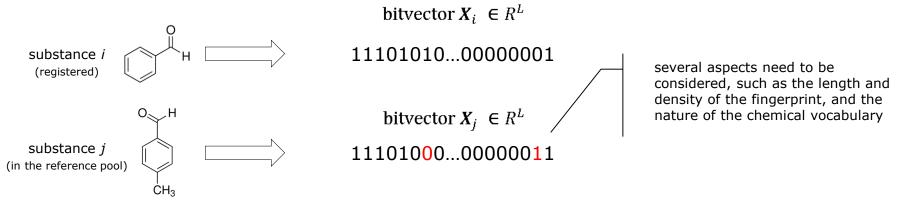
Technically substance grouping for the purposes of common screening is based on

- method 1: structural similarity (using generated molecular structures), and
- method 2: proposed read-across and categories under REACH or other regulatory regimes
- > There are other ways of grouping, such as
 - similar uses/common technical function
 - common mode of action
 - > common metabolites, biodegradation or hydrolysis products
- ECHA and MSCAs are piloting such grouping methodologies



Substance grouping Method 1: Structural similarity

- Molecular structures are "broken down" to functional groups taking into account connectivity up to a given distance ("chemical vocabulary")
- Every molecular structure is converted into a binary vector (vector with zeroes and ones)



• We compute the distance using a distance function (typically Tanimoto)

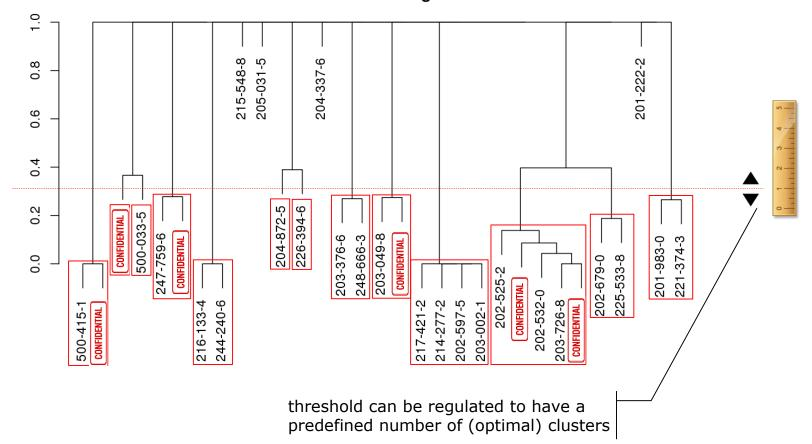
$$d_{ij} = T_{ij} = 1 - \frac{X_i \cdot X_j}{|X_i|^2 + |X_j|^2 - X_i \cdot X_j} \in [0, 1]$$

distance = 0 means identical structures

distance = 1 means completely different structures

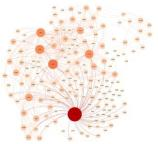


Method 1: structural similarity From structural distances to business useful information



Cluster Dendrogram





Substance grouping Method 2: Use of read-across/categories

- Related structures were identified by collecting analogues from one-to-one read-across or category statements proposed by either registrants or regulatory authorities
 - we can argue that the fact that a registrant or authority proposed a read-across or category has more significance for substance grouping than structural similarity alone
 - there should be argumentation that any differences in structure are not (eco)toxicologically important
 - the validity of read-across and category arguments can be examined during manual evaluation
- The following sources of analogues have been used (so far)
 - one-to-one read across arguments in the endpoint study records in the IUCLID dossiers of the parent substances
 - explicit categories in the IUCLID dossiers of the parent substances
 - (hidden categories in the IUCLID dossiers of the parent substances)
 - categories in the HPVIS programme of USEPA
 - NICNAS tier II human health categories, IMAP programme, Australia
 - OECD categories
 - ...

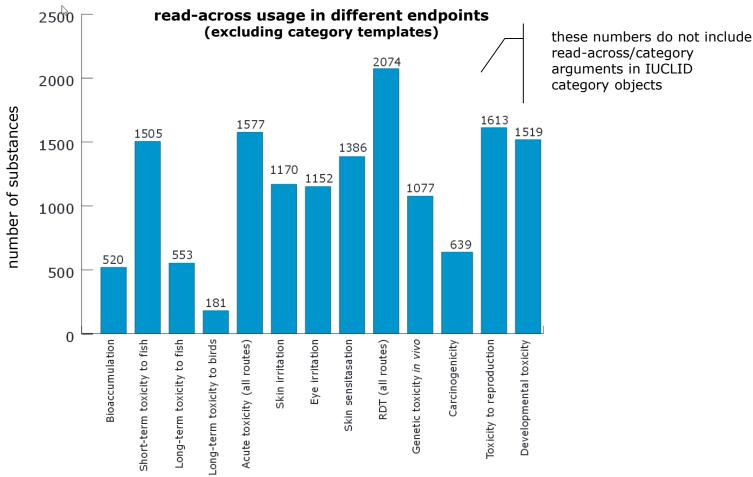
The list of external sources will be extended further in the future

http://webnet.oecd.org/HPV/UI/ChemGroup.aspx http://www.epa.gov/hpvis/ http://www.nicnas.gov.au/chemical-information/imap-assessments



based on an analysis of 3813 lead and individual dossiers for **3663** substances at or above 100 ton/y

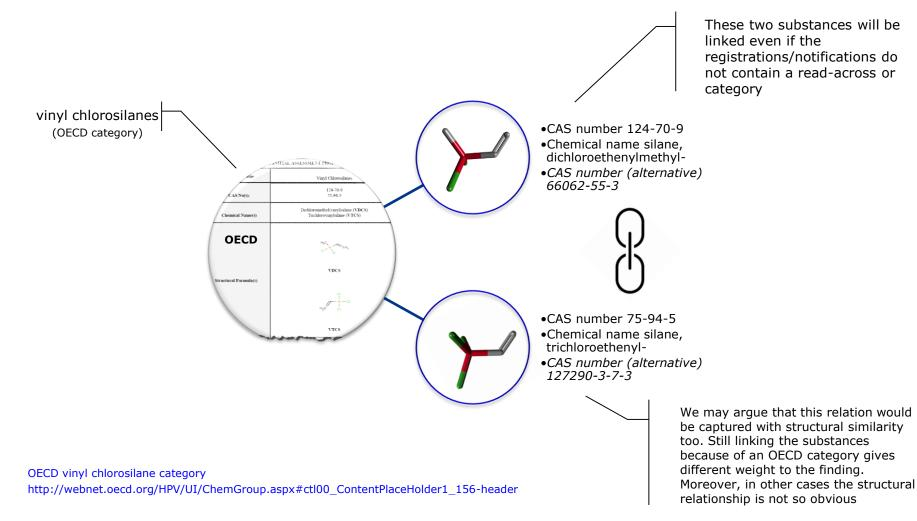
Read-across and categories Article 177(3) report



2014 Article 117(3) report https://echa.europa.eu/documents/10162/13639/alternatives_test_animals_2014_en.pdf



Method 2: use of read-across/categories An example source of information: OECD categories





Substance grouping Putting everything together

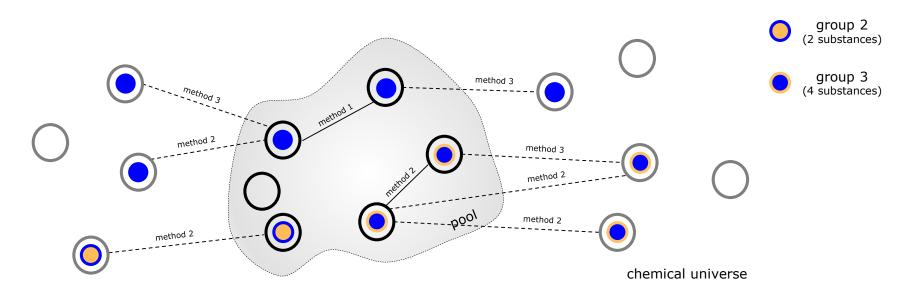
- ECHA has developed an approach that allows combining the different grouping tools and methods into a single algorithm
- This algorithm is heavily parameterised and the results we obtain depend strongly on the settings we use
 - we can vary the type and number of analogues
 - we can adjust how "tight" grouping should be



Substance grouping Putting everything together

In order to understand the scope of grouping we need to define:

- which substances are in the pool we are trying to find analogues of
- which substances are in the chemical universe we are pulling analogues from
- which methodology do we use to do grouping
- which settings/thresholds for we use in the grouping algorithms



group 1

(4 substances)

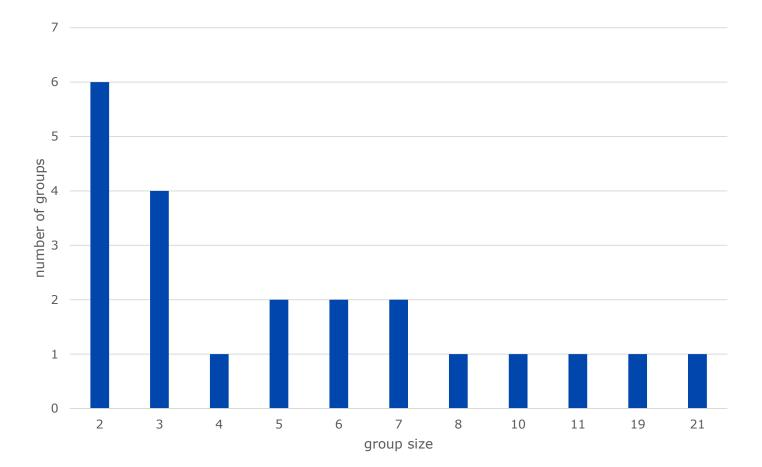


Substance grouping How we found related substances this screening round

- We created groups for ~30 substances that were short listed using the hazard and non-hazard screening criteria; this led to the formation of 22 substance groups
- We also created two groups for substances in the candidate list as a pilot project to assess the possible substitution
 - ECHA and MSCAs are likely to intensify the formation of groups around substances that are already regulated in case there are similar hazards and there is possibility for unfortunate substitution
- We identified related substances using all mechanisms described earlier from the REACH registration database and C&L inventory (chemical universe)
 - the majority of substance linkages came from read-across statements in the registration dossiers
 - with regard to structural similarity we used strict distance thresholds
- The substance groups were manually examined by ECHA to correct a small number of inaccurate substance associations, e.g. due to erroneous identifiers
 - we did not evaluate the quality of the read-across or category justifications
 - a first assessment of the robustness of the substance group will take place during manual screening



Round 4 short list **Distribution of group sizes**





Substance grouping How are substance groups handled?

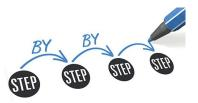
- Member State Competent Authorities (MSCAs) will manually screen the whole substance group and not individual substances within a group
- It is possible that more than one MSCA, and possibly ECHA, will collaborate when carrying out manual screening
- The validity of the group and its exact boundaries may be altered during manual screening
 - for example, the substances that have been related due to close structural similarity will be scrutinised to assess whether the hazard properties can be dissimilar despite the small structural distance
 - additional substances may be added to the group or the group may be split if the grouping approach is refined based on an enhanced understanding on the inherent properties of the substances as manual screening progresses
 - ECHA will remain in close collaboration with MSCAs and assist with the grouping as required
- For individual substances and small substance groups, Member State Competent Authorities will follow the general timelines of common screening, i.e.
 - if the out come is listing in CoRAP, end of May 2017
 - for all other outcomes, end of July 2017
- For larger groups the generic timelines for manual screening may be extended



Substance grouping How are substance groups handled?

- MSCAs may
 - propose different manual screening outcomes for different substances in the group
 - decide that the same regulatory process is suitable for all substances in the group
 - or defer the assessment of some substances in the group to a later point in time, and after the generation of information for the remaining group members
- For larger, complex groups for which there has been prior regulatory activity, such as Dossier Evaluation or Risk Management Option Analysis, MSCAs and ECHA may also contact the registrants to discuss the identified concerns and possible further information needed to assess the whole group
- This is a pilot exercise and we will learn as we work. ECHA and MSCAs do not have all answers!





Substance grouping What can registrants do?

- Read-across and categories are the most commonly used alternative approach to fulfil the information requirements
- The read-across and category arguments are used at face value by algorithms
 - if the quality of the read-across is poor we may pull together datasets of substances that do no behave similarly
 - when we associate substances we also pull together the hazard findings, that include external experimental data and predictions
 - > hence, inclusion of unjustified read-across/category arguments do not necessarily make a stronger case
 - instead they may lead to the identification of additional and perhaps erroneous hazards that need to be followed with the registrant





Substance grouping What can registrants do?

- What can the registrants do?
 - use read-across and category arguments wisely and adequately and appropriately document them
 - start with a hypothesis driven justification why data from one substance used for another for each endpoint
 - make use that the identity of all substances used is clear to avoid unintended substance associations
 - explain how structural similarity and dissimilarity affect the predictions
 - toxicokinetic information can considerably strengthen the robustness of the read-across
 - reliable and adequate mechanistic and "omics" data can be beneficial
 - unsubstantiated arguments of the type "substances are similarly metabolised" are not sufficient to justify the read-across but they trigger our algorithms to pull together hazard datasets
- ECHA's Read-across Assessment Framework structures the scientific evaluation of grouping and read-across in REACH (RAAF)
 - RAAF summarises the assessment considerations for each read-across approach for human health
 - in case the assessment conclusion of your read-across is negative, you may want to re-examine the usefulness of the read-across
- Watch out for the planned RAAF extensions (environmental endpoints, multiconstituents and UVCBs)

Read-across assessment framework



Read-across and categories QSAR Toolbox

- Co-developed by ECHA and OECD
- Free to download¹
- It provides
 - available experimental data
 - endpoint specific information of possible mode of actions based on the structure
 - support in building categories and read-across cases based on structural and mechanistic similarity
- Guidance and practical examples on how to use the QSAR Toolbox is available on ECHA website²

2	An agency of the European	Union	News and Events Press Contact English (en)
			Search the ECHA Website
	About Us	Regulations Addressing Chemicals In of Concern	nformation on Chemicals in our Life Support Chemicals
С	HA > Support > QSAR Toolbox		QSAR TOOLBOX ^{ID} C
1	About Us	QSAR Toolbox	Related links
	Regulations Addressing Chemicals of Concern Information on Chemicals Chemicals in our Life	(†) stakeholders in needed for ass Toolbox incorpe	a software application intended to be ments, chemical industry and other sosaing the hazards of chemicals. The orates information and took from is ind a logical workflow. Crucial b is grouping chemicals into chemical
	Support	The seminal fe 1. Identification of relevant structural characteris mode of action of a target chemical.	eatures of the Toolbox are: stics and potential mechanism or Related documents
	Getting started Q&As Support	 Identification of other chemicals that have the and/or mechanism or mode of action. Use of existing experimental data to fill the dat	e same structural characteristics > Part1: Introductory note [PDF] [EN]
	> Testing methods and alternatives	Examples with the OECD QSAR Toolbox	X Case studies: • Part 2 [PDF] [EN]
	Webinars Dossier Submission Tools	The illustrative examples promote the the 2018 deadline. Part 1, an introduc information on the OECD QSAR Toolbo considerations. Part 2 contains case st	ox including general Part 2c [PDF] [EN]



These are general principles. There are differences between the category and analogue approaches. Please consult the IUCLID 6 manual!



Polovant information

Read-across and categories in registration dossiers **Transition to IUCLID 6**

will not enforce their reworking. But recommendable

to revise when feasible.

• In case you decide to update your dossier, please note that the information with regard to read-across has been restructured in IUCLID

		Relevant information		
•	In IUCLID 6, reporting of analogue read-across to be done with two records: source and target	Endpoint study record	Source record	Target record
		Administrative data	Х	Х
		Endpoint	Х	Х
	Source record is the experimental study on	Type of information	Х	Х
	Source record is the experimental study on	Adequacy of study	Х	Х
	source material	Robust study summary		
	(Type of information = experimental study)	Used for classification	Х	х
		Used for SDS		
	Townsh wassed in the system of anything wood assess	Study period	Х	-
	Target record is the outcome of applying read-across	Reliability	Х	-
	(Type of information = read-across)	Rationale for reliability incl.	х	
		deficiencies	X	
		Data waiving	-	-
•	Target records are only checked for information	Justification for data waiving	-	-
	relevant to read-across outcome:	Justification for type of information	х	Х
	 administrative data, justification 	Attachedjustification	Х	Х
		Cross-reference	Х	Х
	 target material 	Data source	Х	-
	• result	Materials and methods	X	-
		Test materials	X	Х
		Result and discussion	X	Х
•	Migration will keep existing read-across endpoint	Overall remarks, attachments	Х	Х
	study records as they are and completeness check	Applicant's summary and conclusion	Х	х

X = relevant chapters/fields; X = subject to completeness check



Thank you

Panos Karamertzanis screening@echa.europa.eu

Subscribe to our news at echa.europa.eu/subscribe

Follow us on Twitter @EU_ECHA

Follow us on Facebook Facebook.com/EUECHA

